

REV.: 20160715

**REGULAR INSTALLATION** 

Page 1 / 5

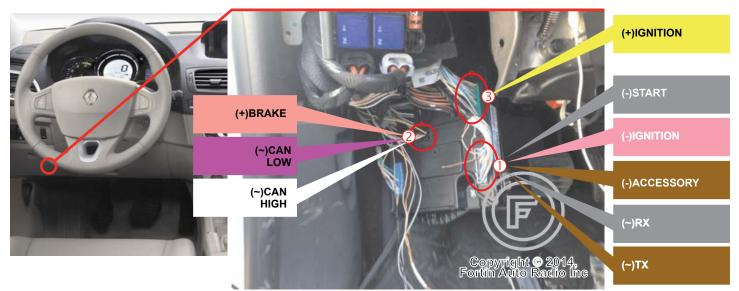
ONE

ADDENDUM - SUGGESTED WIRING CONFIGURATION

**FORTIN**<sup>®</sup>

			Vehicle functions supported in this diagram (functional if equipped)								
VEHICLE		YEARS	Immobilizer bypass	Lock	Unlock	Trunk release	Tachometer	Door Status	Trunk Status	Hand-Brake Status	Foot-Brake Status
RENAULT											
Fluence	Key	2009-2015	•	•	•	•	•	•	•	٠	•
Megane III	Key	2009-2015	•	•	•	•	•	•	•	•	•
Scenic III	Key	2009-2015	•	•	•	•	•	•	•	•	•

#### At UCH, under Dashboard, driver side







Parts required (Not included)

1x 10 Amp fuse 2x 1 AMP Diode

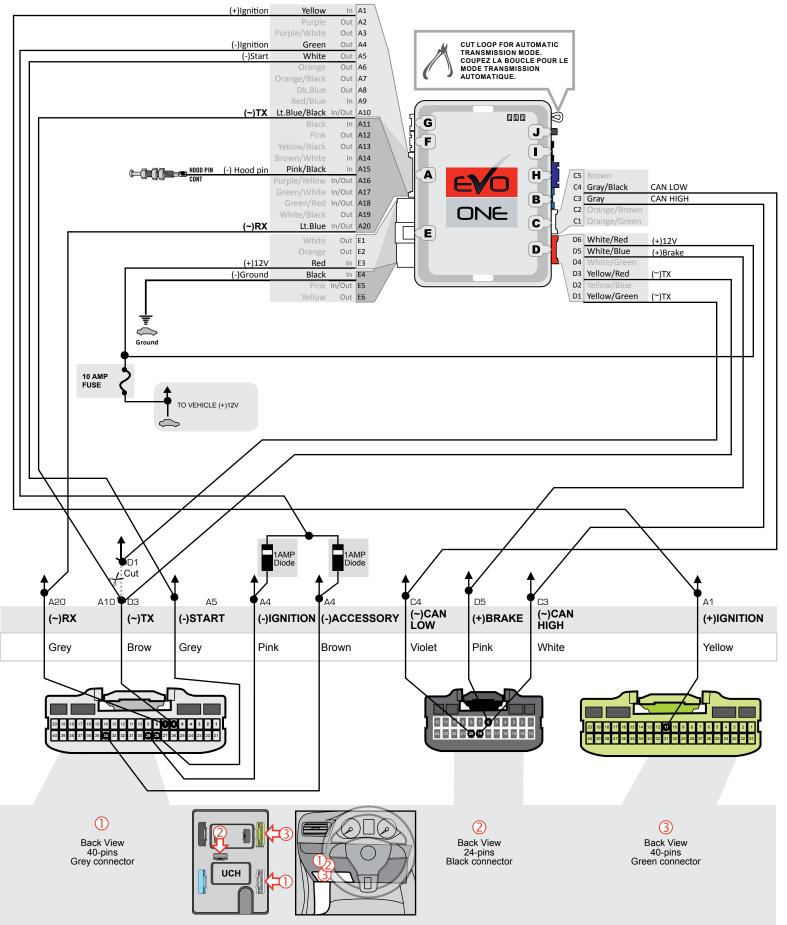


# FLASH LINK UPDATER 2

Microsoft Windows Computer & Internet connection

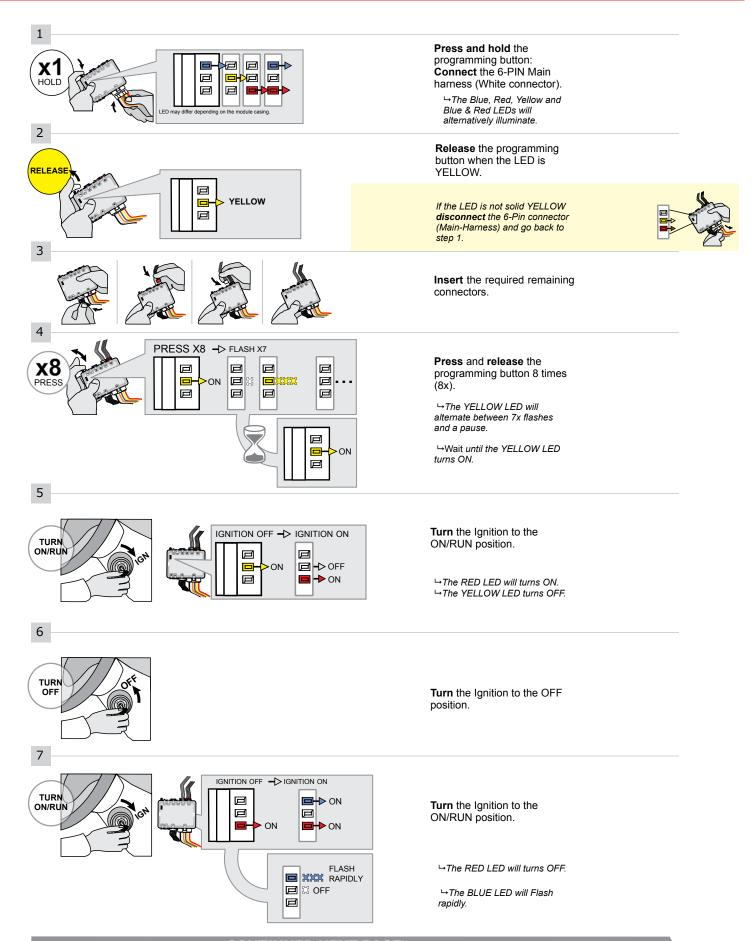


## WIRING CONNECTION

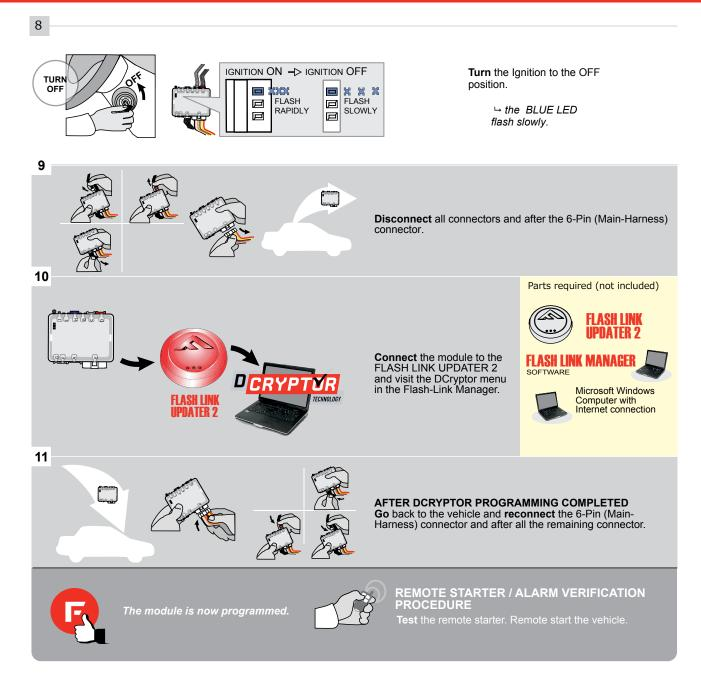


At UCH, under Dashboard, driver side


# **KEY BYPASS PROGRAMMING PROCEDURE 1/2**



### **KEY BYPASS PROGRAMMING PROCEDURE 2/2**







### Notice: Updated Firmware and Installation Guides

Updated firmware and installation guides are posted on our web site on a regular basis. We recommend that you update this module to the latest firmware and download the latest installation guide(s) prior to the installation of this product.

## WARNING

The information on this sheet is provided on an (as is) basis with no representation or warranty of accuracy whatsoever. It is the sole responsibility of the installer to check and verify any circuit before connecting to it. Only a computer safe logic probe or digital multimeter should be used. FORTIN ELECTRONIC SYSTEMS assumes absolutely no liability or responsibility whatsoever pertaining to the accuracy or currency of the information supplied. The installation in every case is the sole responsibility of the installer performing the work and FORTIN ELECTRONIC SYSTEMS assumes no liability or responsibility whatsoever resulting from any type of installation, whether performed properly, improperly or any other way. Neither the manufacturer or distributor of this module is responsible of damages of any kind indirectly or directly caused by this module, except for the replacement of this module in case of manufacturing defects. This module must be installed by qualified technician. The information supplied is a guide only. This instruction guide may change without notice. Visit www.fortinbypass.com to get the latest version.

Copyright © 2006-2014, FORTIN AUTO RADIO INC ALL RIGHTS RESERVED PATENT PENDING



www.fortinbypass.com